## FISHERIES AND OCEANS CANADA

## SOUTH COAST ASSESSMENT BULLETIN

CREEL SURVEY DATA REVIEW PACKAGE

## Area 14 May 2022



## Prepared By: South Coast Salmon Stock Assessment Section

Thursday 19th January, 2023

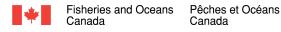




Table 1: Numbers of Interviews conducted contributing to the area by day and access site.

		Comox	Mun	Frenc	h Ck	Kitty Co	oleman	Pacific	Plav	Schooner	Unior	Bav
Date	Day Type	AM	PM	AM	PM	AM	PM	AM	PM	PM	AM	PM
28 Apr 2022	Midweek	1										
29 Apr 2022	Midweek											
30 Apr 2022	Weekend											
01 May 2022	Weekend											
02 May 2022	Midweek											
03 May 2022	Midweek									1		
04 May 2022	Midweek											
05 May 2022	Midweek											
06 May 2022	Midweek								1			
07 May 2022	Weekend		5	1								
08 May 2022	Weekend					1					1	
09 May 2022	Midweek											
10 May 2022	Midweek											
11 May 2022	Midweek											
12 May 2022	Midweek											
13 May 2022	Midweek											
14 May 2022	Weekend											
15 May 2022	Weekend											
16 May 2022	Midweek											
17 May 2022	Midweek											
18 May 2022	Midweek											
19 May 2022	Midweek											
20 May 2022	Midweek				9							
21 May 2022	Weekend	2			20							7
22 May 2022	Weekend							1		2		
23 May 2022	Weekend				5							
24 May 2022	Midweek											
25 May 2022	Midweek											
26 May 2022	Midweek											
27 May 2022	Midweek											
28 May 2022	Weekend				15							
29 May 2022	Weekend									3		3
30 May 2022	Midweek	2										
31 May 2022	Midweek			1								
01 Jun 2022	Midweek						3			1		
02 Jun 2022	Midweek											
03 Jun 2022	Midweek											

Table 2: Daily tally of interviews, catch and effort.

Date	Day	Average Fishing Conditions	Interviews & Log Trips	Chinook	Coho	Sockeye	Halibut	Observed Fishing	Flight Time	Expanded Fishing
28-Apr-2022	Thursday	calm/rippled	1							
29-Apr-2022	Friday		1							
30-Apr-2022	Saturday		1							
01-May-2022	Sunday		1							
02-May-2022	Monday		0					0	1056	0
03-May-2022	Tuesday	calm/rippled	1							
04-May-2022	Wednesday		0							
05-May-2022	Thursday		0							
06-May-2022	Friday	calm/rippled	3							
07-May-2022	Saturday	calm/rippled	6							
08-May-2022	Sunday	calm/rippled	2					14	1059	39
09-May-2022	Monday		2							
10-May-2022	Tuesday		0							
11-May-2022	Wednesday		0							
12-May-2022	Thursday		0					0	1057	0
13-May-2022	Friday		1							
14-May-2022	Saturday		0					5	1101	14
15-May-2022	Sunday		0							
16-May-2022	Monday		2					5	1050	16
17-May-2022	Tuesday		0							
18-May-2022	Wednesday		0							
19-May-2022	Thursday		2							
20-May-2022	Friday	choppy	13							
21-May-2022	Saturday	calm/rippled	30							
22-May-2022	Sunday	choppy	5					19	1042	54
23-May-2022	Monday	choppy	7							
	(Victoria Day)									
24-May-2022	Tuesday		0							
25-May-2022	Wednesday		0							
26-May-2022	Thursday		1							
27-May-2022	Friday		0							
28-May-2022	Saturday	calm/rippled	18	1						
29-May-2022	Sunday	calm/rippled	9							
30-May-2022	Monday	calm/rippled	2							
31-May-2022	Tuesday	calm/rippled	1							
01-Jun-2022	Wednesday	calm/rippled	8					14	1058	46
02-Jun-2022	Thursday		2							
03-Jun-2022	Friday		5							
	Totals	calm/rippled	28					2*		5*
	Totals	calm/rippled	78	1				13*		36*

 $<sup>^{\</sup>ast}$  Average number of boats Observed and Expanded

Table 3: Simple area based cpue (catch per boat trip) expansion.

					CPUE				Retained					
Day Type	Average	Number of	Total	Chinook	Coho	Sockeye	Halibut	Chinook	Coho	Sockeye	Halibut			
	Expanded	Days	Estimated											
	Boats		Effort											
Midweek	5	21	105											
Weekend	36	10	360	0.013				5						

Table 4: Recent years estimates of retained catch and effort.

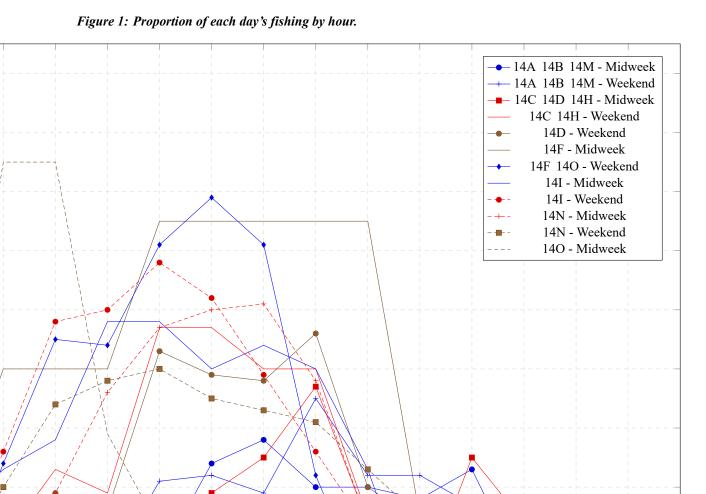
Year	Month	Total Effort	Chinook Kept	Coho Kept	Sockeye Kept	Halibut Kept
2017	May	2503	1728	8		
2018	May	2263	3334	23		
2019	May	747	4	0		0
2020	May	1033				
2021	May	1501	0	0		10
2022	May	639	10	0	0	2
5-Yr Avg	May	1609	1267	8		5

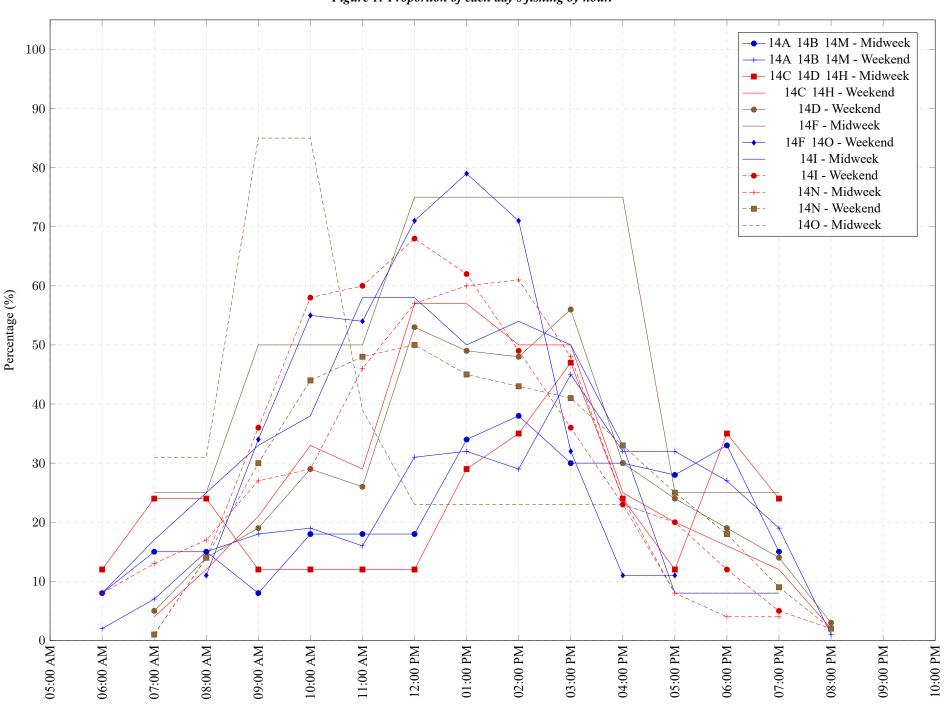
Table 5: Sport Head Recovery Review.

Species	Creel Creel	Creel	iRec iRec	iRec	Sport Head
	Marked Mark	Submission	Marked Mark	Submission	Recoveries
	Catch Rate	Rate	Catch Rate	Rate	

Table 6: Guided Proprtions Review.

Data Source	Interviews / Angler Days	Guided Proportion
Creel Interivews	106	4%
iRec Anglers	836	20%





Time

Area 14 May 2022

Table 7: Proportion of each day's fishing by hour.

Areas	Day Type	6:00	7:00	8:00	9:00	10:00	11:00	12:00	01:00	02:00	03:00	04:00	05:00	06:00	07:00	08:00	09:00	10:00
		AM	AM	AM	AM	AM	AM	PM										
14A 14B 14M	Midweek	8%	15%	15%	8%	18%	18%	18%	34%	38%	30%	30%	28%	33%	15%	0%	0%	0%
14A 14B 14M	Weekend	2%	7%	15%	18%	19%	16%	31%	32%	29%	45%	32%	32%	27%	19%	1%	0%	0%
14C 14D 14H	Midweek	12%	24%	24%	12%	12%	12%	12%	29%	35%	47%	24%	12%	35%	24%	0%	0%	0%
14C 14H	Weekend	0%	4%	12%	21%	33%	29%	57%	57%	50%	50%	25%	20%	16%	12%	2%	0%	0%
14D	Weekend	0%	5%	14%	19%	29%	26%	53%	49%	48%	56%	30%	24%	19%	14%	3%	0%	0%
14F	Midweek	0%	25%	25%	50%	50%	50%	75%	75%	75%	75%	75%	25%	25%	25%	0%	0%	0%
14F 14O	Weekend	0%	0%	11%	34%	55%	54%	71%	79%	71%	32%	11%	11%	0%	0%	0%	0%	0%
14I	Midweek	8%	17%	25%	33%	38%	58%	58%	50%	54%	50%	33%	8%	8%	8%	0%	0%	0%
14I	Weekend	0%	1%	14%	36%	58%	60%	68%	62%	49%	36%	23%	20%	12%	5%	2%	0%	0%
14N	Midweek	8%	13%	17%	27%	29%	46%	57%	60%	61%	48%	24%	8%	4%	4%	0%	0%	0%
14N	Weekend	0%	1%	14%	30%	44%	48%	50%	45%	43%	41%	33%	25%	18%	9%	2%	0%	0%
140	Midweek	0%	31%	31%	85%	85%	39%	23%	23%	23%	23%	23%	8%	8%	8%	0%	0%	0%

Table 8: Daily Fishing Conditions.

Date	Day Type	Comox Mun	French Ck	Kitty Coleman	Pacific Play	Schooner	Union Bay
28 Apr 202	2 Midweek	calm/rippled					
29 Apr 202		• • • • • • • • • • • • • • • • • • • •					
30 Apr 202							
01 May 202							
02 May 202	2 Midweek						
03 May 202						calm/rippled	
04 May 202						11	
05 May 202	2 Midweek						
06 May 202					calm/rippled		
07 May 202	2 Weekend	calm/rippled	choppy				
08 May 202	2 Weekend			calm/rippled			calm/rippled
09 May 202	2 Midweek			**			**
10 May 202	2 Midweek						
11 May 202							
12 May 202							
13 May 202							
14 May 202							
15 May 202							
16 May 202	2 Midweek						
17 May 202	2 Midweek						
18 May 202	2 Midweek						
19 May 202	2 Midweek						
20 May 202	2 Midweek		choppy				
21 May 202	2 Weekend	calm/rippled	choppy				calm/rippled
22 May 202	2 Weekend				choppy	choppy	
23 May 202	2 Weekend		choppy				
24 May 202	2 Midweek						
25 May 202	2 Midweek						
26 May 202	2 Midweek						
27 May 202	2 Midweek						
28 May 202	2 Weekend		calm/rippled				
29 May 202	2 Weekend					calm/rippled	calm/rippled
30 May 202	2 Midweek	calm/rippled					
31 May 202	2 Midweek		calm/rippled				
01 Jun 202	2 Midweek			calm/rippled		choppy	
02 Jun 202	2 Midweek						
03 Jun 202	2 Midweek						