FISHERIES AND OCEANS CANADA

SOUTH COAST ASSESSMENT BULLETIN

CREEL SURVEY DATA REVIEW PACKAGE

Area 25 June 2023



Prepared By: South Coast Salmon Stock Assessment Section

Saturday 10th February, 2024

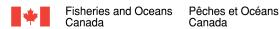




Table 1: Numbers of Interviews conducted contributing to the area by day and access site.

		Cor	ugar Creek		Moutch Reso		West	view Marina	ı	Zeballos
Date	Day Type	AM	MD	PM	AM	MD	AM	MD	PM	MD
29 May 2023	Midweek									
30 May 2023	Midweek									
31 May 2023	Midweek									
01 Jun 2023	Midweek									6
02 Jun 2023	Midweek									5
03 Jun 2023	Weekend									2
04 Jun 2023	Weekend							3		
05 Jun 2023	Midweek									
06 Jun 2023	Midweek									
07 Jun 2023	Midweek									
08 Jun 2023	Midweek							2		
09 Jun 2023	Midweek		1							
10 Jun 2023	Weekend	4						2		3
11 Jun 2023	Weekend							3		
12 Jun 2023	Midweek									
13 Jun 2023	Midweek		5							
14 Jun 2023	Midweek									
15 Jun 2023	Midweek								3	
16 Jun 2023	Midweek									9
17 Jun 2023	Weekend									11
18 Jun 2023	Weekend						1			
19 Jun 2023	Midweek									
20 Jun 2023	Midweek		2							5
21 Jun 2023	Midweek							6		
22 Jun 2023	Midweek		1						4	
23 Jun 2023	Midweek							2		
24 Jun 2023	Weekend					4				4
25 Jun 2023	Weekend					9				
26 Jun 2023	Midweek									5
27 Jun 2023	Midweek									
28 Jun 2023	Midweek			3						
29 Jun 2023	Midweek		2					4		
30 Jun 2023	Midweek				1			3		3
01 Jul 2023	Weekend							5		
02 Jul 2023	Weekend								6	
03 Jul 2023	Weekend	7								

Table 2: Daily tally of interviews, catch and effort.

Date	Day	Average Fishing Conditions	Interviews & Log Trips	Chinook	Coho	Sockeye	Halibut	Observed Fishing	Flight Time	Expanded Fishing
29-May-2023	Monday		0							
30-May-2023	Tuesday		0							
31-May-2023	Wednesday		0							
01-Jun-2023	Thursday	calm/rippled	6	13			8			
02-Jun-2023	Friday	calm/rippled	5	14			10			
03-Jun-2023	Saturday	calm/rippled	2	2				7	0807	9
04-Jun-2023	Sunday	calm/rippled	3	1						
05-Jun-2023	Monday	• •	0							
06-Jun-2023	Tuesday		0					2	0744	4
07-Jun-2023	Wednesday		0							
08-Jun-2023	Thursday	frequent	2	1	1					
	·	whitecaps								
09-Jun-2023	Friday	choppy	1							
10-Jun-2023	Saturday	choppy	9	5			2	11	0805	15
11-Jun-2023	Sunday	choppy	3	8						
12-Jun-2023	Monday	110	0					8	0722	14
13-Jun-2023	Tuesday	frequent	5				1			
	•	whitecaps								
14-Jun-2023	Wednesday	•	0							
15-Jun-2023	Thursday	choppy	3	3						
16-Jun-2023	Friday	calm/rippled	9	25	3		2			
17-Jun-2023	Saturday	calm/rippled	11	39	20		1	46	0844	53
18-Jun-2023	Sunday	choppy	1							
19-Jun-2023	Monday	110	0							
20-Jun-2023	Tuesday	calm/rippled	7	20	7		1			
21-Jun-2023	Wednesday	calm/rippled	6	14	14					
22-Jun-2023	Thursday	calm/rippled	5	6	8					
23-Jun-2023	Friday	calm/rippled	2	8	7			20	0800	25
24-Jun-2023	Saturday	calm/rippled	8	30	12		5	13	0801	17
25-Jun-2023	Sunday	calm/rippled	9	28	14		1			
26-Jun-2023	Monday	calm/rippled	5	28	9					
27-Jun-2023	Tuesday	* *	0							
28-Jun-2023	Wednesday	choppy	3							
29-Jun-2023	Thursday	calm/rippled	6	9	2					
30-Jun-2023	Friday	choppy	7	24	1		1	10	0756	13
01-Jul-2023	Saturday	choppy	5	9	2			14	0756	19
02-Jul-2023	Sunday	choppy	6	21	4					
03-Jul-2023	Monday (Canada	calm/rippled	7	9						
	Day)	* *								
	Totals	choppy	72	165	52		23	10*		14*
	Totals	calm/rippled	46	113	46		9	19*		24*

^{*} Average number of boats Observed and Expanded

Table 3: Simple area based cpue (catch per boat trip) expansion.

				CPUE			Retained					
Day Type	Average	Number of	Total	Chinook	Coho	Sockeye	Halibut	Chinook	Coho	Sockeye	Halibut	
	Expanded	Days	Estimated									
	Boats		Effort									
Midweek	14	22	308	2.292	0.722		0.319	706	222		98	
Weekend	24	8	192	2.457	1		0.196	472	192		38	

Table 4: Recent years estimates of retained catch and effort.

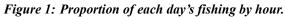
Year	Month	Total Effort	Chinook Kept	Coho Kept	Sockeye Kept	Halibut Kept
2018	June	1473	927	516	39	482
2019	June	623	733	208		50
2020	June	1096	1295	266		237
2021	June	704	818	510		83
2022	June	942	1983	723		130
2023	June	562	616	289		84
5-Yr Avg	June	968	1151	445	39	196

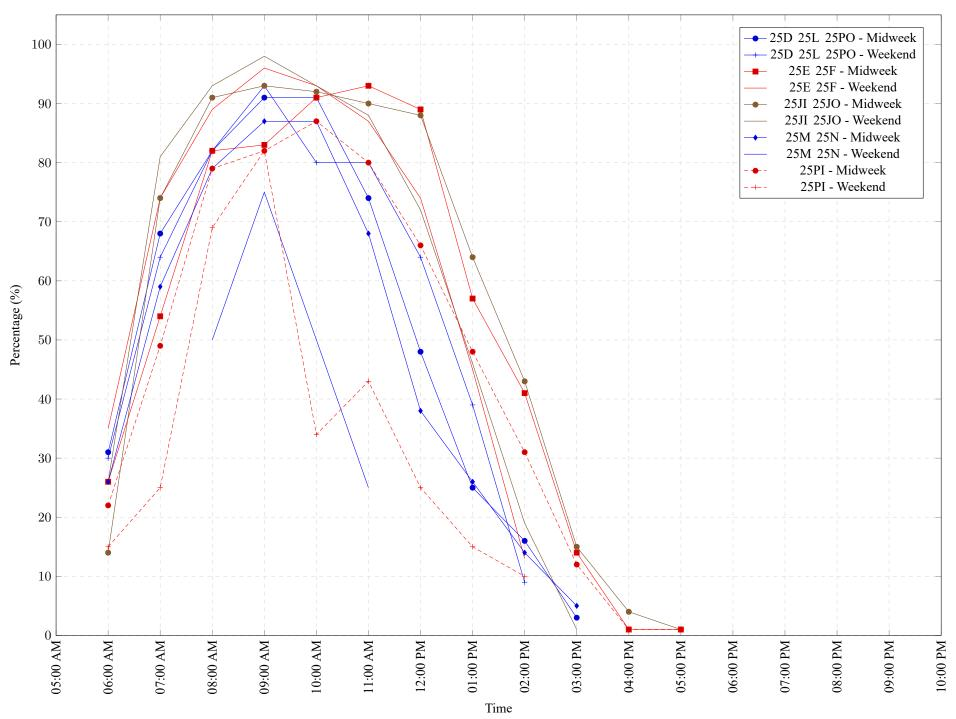
Table 5: Sport Head Recovery Review.

Species	Creel Marked Catch		Creel Submission Rate	iRec Marked Catch		iRec Submission Rate	Sport Head Recoveries
Coho	51	23%	29%	407	51%	4%	15
Chinook	195	32%	75%	771	34%	19%	146

Table 6: Guided Proprtions Review.

Data Source	Interviews / Angler Days	Guided Proportion
Creel Interivews	118	48%
iRec Anglers	3155	34%





Area 25 June 2023

Table 7: Proportion of each day's fishing by hour.

Areas	Day Type	6:00	7:00	8:00	9:00	10:00	11:00	12:00	01:00	02:00	03:00	04:00	05:00	06:00	07:00	08:00	09:00	10:00
		AM	AM	AM	AM	AM	AM	PM										
25D 25L 25PO	Midweek	31%	68%	82%	91%	91%	74%	48%	25%	16%	3%	0%	0%	0%	0%	0%	0%	0%
25D 25L 25PO	Weekend	30%	64%	82%	93%	80%	80%	64%	39%	9%	0%	0%	0%	0%	0%	0%	0%	0%
25E 25F	Midweek	26%	54%	82%	83%	91%	93%	89%	57%	41%	14%	1%	1%	0%	0%	0%	0%	0%
25E 25F	Weekend	35%	74%	89%	96%	93%	87%	74%	45%	13%	0%	0%	0%	0%	0%	0%	0%	0%
25JI 25JO	Midweek	14%	74%	91%	93%	92%	90%	88%	64%	43%	15%	4%	1%	0%	0%	0%	0%	0%
25JI 25JO	Weekend	26%	81%	93%	98%	93%	88%	72%	46%	19%	1%	0%	0%	0%	0%	0%	0%	0%
25M 25N	Midweek	26%	59%	79%	87%	87%	68%	38%	26%	14%	5%	0%	0%	0%	0%	0%	0%	0%
25M 25N	Weekend	0%	0%	50%	75%	0%	25%	0%	0%	0%	0%	0%	0%	0%	0%	0%	0%	0%
25PI	Midweek	22%	49%	79%	82%	87%	80%	66%	48%	31%	12%	1%	1%	0%	0%	0%	0%	0%
25PI	Weekend	15%	25%	69%	82%	34%	43%	25%	15%	10%	0%	0%	0%	0%	0%	0%	0%	0%

Table 8: Daily Fishing Conditions.

D	ate	Day Type	Cougar Creek	Moutcha Bay Resort	Westview Marina	Zeballos
20 Ma	y 2023	Midweek		•		
	y 2023 y 2023	Midweek				
	y 2023 y 2023	Midweek				
	1 2023	Midweek				calm/rippled
	1 2023	Midweek				calm/rippled
	1 2023	Weekend				calm/rippled
	1 2023	Weekend			calm/rippled	санилириса
	1 2023	Midweek			санилрриса	
	1 2023	Midweek				
	1 2023	Midweek				
	1 2023	Midweek			frequent	
00 0 41	1 2023	1111a II CON			whitecaps	
09 Jui	1 2023	Midweek	choppy		Winteedps	
	1 2023	Weekend	choppy		choppy	calm/rippled
	1 2023	Weekend	Спорру		choppy	camprippied
	1 2023	Midweek			торру	
	1 2023	Midweek	frequent			
			whitecaps			
14 Jui	n 2023	Midweek	1			
15 Jui	n 2023	Midweek			choppy	
16 Jui	n 2023	Midweek			113	calm/rippled
17 Jui	n 2023	Weekend				calm/rippled
18 Jui	n 2023	Weekend			choppy	11
19 Jui	1 2023	Midweek			117	
20 Jui	n 2023	Midweek	choppy			calm/rippled
21 Jui	n 2023	Midweek	117		calm/rippled	11
22 Jui	n 2023	Midweek	choppy		calm/rippled	
23 Jui	n 2023	Midweek			calm/rippled	
24 Jui	n 2023	Weekend		choppy		calm/rippled
25 Jui	n 2023	Weekend		calm/rippled		
26 Jui	n 2023	Midweek				calm/rippled
27 Jui	n 2023	Midweek				
28 Jui	n 2023	Midweek	choppy			
29 Jui	n 2023	Midweek	choppy		calm/rippled	
30 Jui	n 2023	Midweek		calm/rippled	frequent whitecaps	calm/rippled
01 Ju	1 2023	Weekend			choppy	
02 Ju	1 2023	Weekend			choppy	
03 Ju	1 2023	Weekend	calm/rippled			